





Generator Set Data Sheet

MPG60KVA

PK@50Hz60KVA/48KW





Main Features





PERKINS 1103A-33TG2



400/230V, 380/220V



3 Phase 50 Hz





Standby Power: 66 KVA - 52.8 KW



8.3 LITRE

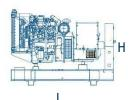


10.2 LTRE

Open Skid

Length (L) 180 cm Height (H) 130 cm Width (W) 70 cm Weight 900 kg **Daily Tank** 110 L

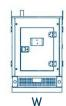


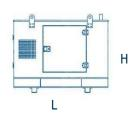


Prime Power: 60KVA - 48 KW

Sound Proof

225 cm Length (L) Height (H) 132 cm Width (W) 110 cm Weight 1550 kg 120 L **Daily Tank**





Acoustic pressure level @3m

75 dBA

ENGINE: PERKINS 1103A-33TG2

Engine power output 54 kWm-72 hp **Cooling System** Water Cooled Displacement / Capacity 3.3 Liter No. of cylinders

Cylinder Arrangement Vertical In line **Induction System** Turbocharged **Bore and Stroke** 105 x 127 mm Cycle 4 stroke

Combustion System Direct Injection **Compression Ratio** 17.25:1 nominal

Rotation Anti-clockwise, viewed on flywheel

Frequency and Engine Speed 50Hz & 1500rpm Starting voltage 12V Governor Mechanical Oil capacity 8.3 Liter

Coolant capacity 10.2 Liter 12 V D.C. starter and charge alternator

Replaceable fuel filter, oil filter and dry element air filter

Cooling radiator and fan

Starter battery (maintenance free)

Fuel consumption at 100% load 14 L/hr. Fuel consumption at 75% load 10.4 L/hr. Fuel consumption at 50% load 7.2 L/hr.



MPG 60KVA PK@50Hz 60kVA/48 kW Powered by Serkins Perkins



ALTERNATOR: LEROY SOMER

Rating	60KVA	Model	TAL042H
No. of bearing	1	Insulation class	Н
		Wires	6
Total Harmonic Content	At no load<2% -no load<5%	Excitation System	SHUNT
Ingress Protection Winding Pitch	IP23 2/3(Wdg 3)	AVR Model	R120
Over-speed	2250 mn ⁻¹	Voltage Regulation	±1%
Circuit Breaker Capacity	MCCB 100Amps		

STANDARD CANOPY

Sound Level 75 dBA @ 3 meters in free space

Design Rigid canopy base manufactured by black steel metal sheets welded on canopy body with internal Re-

enforcement and bolted on the body.

3 service doors with stainless steel door locks.

Stainless steel heavy duty door hinges.


Black steel canopy body - 2mm and 3mm treated with greasing phosphate and anticorrosion treatment with

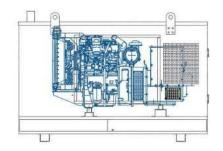
electro static power coating.

Flexible Connection

Rockwool with perforated sheets Sound isolation

Muffler Muffler with rain cap





CONTROL (MONITORING) SYSTEM: DEEP SEA

Control panel model

The DSE6010 is an Auto Start Control Module for single gen-set applications. It includes a backlit LCD display which clearly shows the status of the engine all the times. This module can either be programmed using the front panel or by using the DSE configuration suite PC

software.

Metering and Alarm indications

- Generator frequency
- Under-speed, Over-speed
- Generators volts (L-L, L-N)
- Generator current
- Engine Oil pressure
- Fail to start/stop
- Emergency stop
- Failed to reach loading voltage / frequency

- Engine coolant temperature
- Fuel level (warning or shutdown) Optional
- Hours run counter
- Battery volts
- Charge fail
- Low DC voltage
- CAN diagnostics and CAN fail/error

Gen-sets can be equipped with different control panels depending on usage, such as: DSE6020, DSE7310, DSE7320 or DSE8610 (Synchronization Panel)



PK@50Hz 60kVA/48 kW

Powered by Perkins SOMER



OPTIONAL EQUIPMENTS

ATS (Automatic Transfer Switch) **Alternator Anti-condensation Heater**

Water Jacket Heater Load Bank

Electrical Fuel Level Sensor Battery Charger Fuel Level Protection Fuel Water Separator

Electrical Fuel Transfer Pump Spare Parts Battery Heater Oil Heater

STANDARD SPECIFICATIONS

Warranty	All generating sets are covered under warranty pol	All generating sets are covered under warranty policy for a period of 12 months in line with the manufacturers' warranty policy			
Quality Standards	The equipment meets the following standards: BS4999, BS5514, IEC 60034, VDE0530, NEMA MG 1.22 and ISO 8528				
Engine Filtration System	Air filter, Fuel filter, Oil filter. All filters have replaceable elements				
Fuel System Cooling Radiator Exhaust System	On generating sets up to 650KVA, the base frame design is incorporated with an integral fuel tank with a capacity of approx 8 hours running at average load. The tank is supplied with fill cap breather, fuel feed and return pipes to the engine and drain plug Radiator and cooling fan, complete with safety guards, designed to cool the engines at high ambient temperatures Heavy duty industrial exhaust silencer Silencer noise reduction level: 22 (dB) Maximum allowable back pressure: 10 (kPa)	Mounting Arrangement	Base Frame: The complete generating set is mounted as a whole in a heavy duty fabricated steel base frame. Coupling: The engine and alternator are directly coupled by means of an SAE flange. The engine flywheel is flexibly coupled to the alternator rotor Anti-Vibration Mounting Pads: Anti-vibration pads are affixed between the engine/alternator feet and the base frame thus ensuring complete vibration isolation of the rotating assembly Safety Guards: The fan & fan drive along with the battery charging alternator are safety guard protected for personnel protection		
Documentation	Operation & Maintenance manual, circuit wiring diagrams and commissioning / fault finding instruction leaflets are accompanied with the generator	Factory Tests: Equipment Finishing:	The generating set is load tested before dispatch. All protective devices control functions and site load conditions are simulated. The generator and its systems are checked before dispatch All mild steel components are fully degreased and painted with powder coated paint to ensure maximum scuff resistance and durability		
Assembled in facilities certified to ISO 9001					